

Independent School District No. 2168

2022 - 2023 Financial Statement Audit

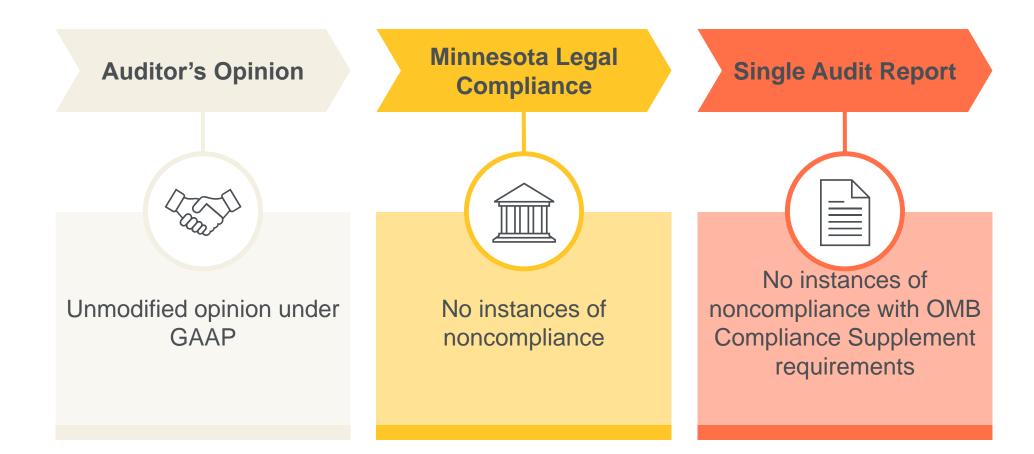


Introduction

- Audit Opinion and Responsibility
- General Fund Results
- Other Governmental Funds
- Key Performance Indicators




Audit Results





Audit Results Fiscal Year 2023 Findings

- Material Audit Adjustments
 - Internal Control Finding
- Limited Segregation of Duties
 - Internal Control Finding
- Preparation of Financial Statements
 - Internal Control Findings

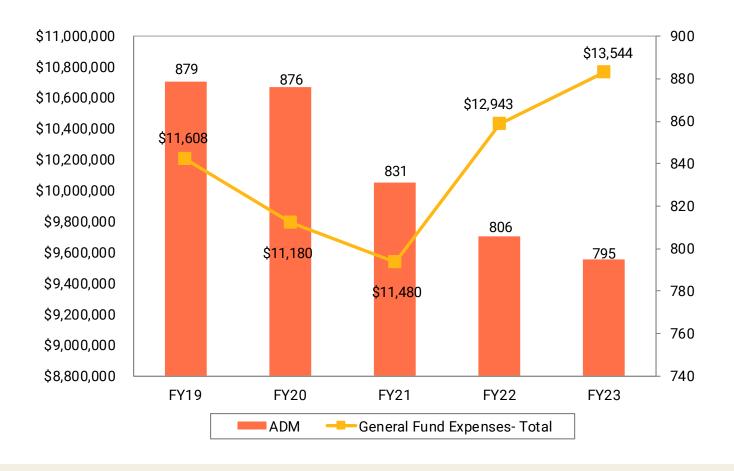


Audit Results Prior Year 2022 Findings

- Material Audit Adjustments
- Limited Segregation of Duties
- Preparation of Financial Statements



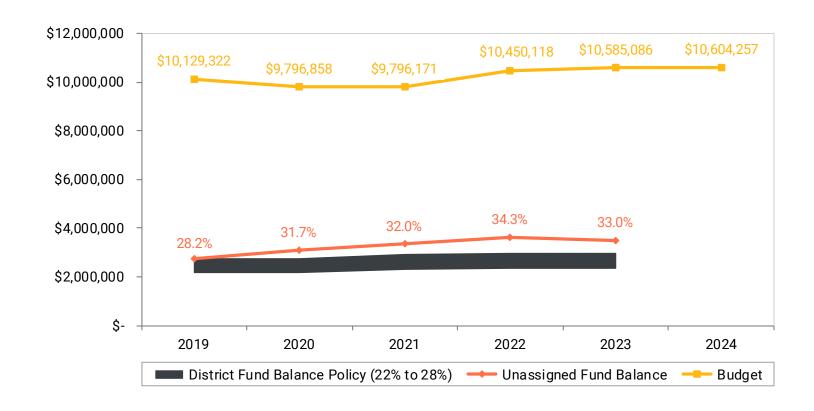
Average Daily Membership and General Fund Expenditures





General Fund Balances

Minimum Fund Balance Policy 22% - 28% of Next Year's Budgeted Expenditures



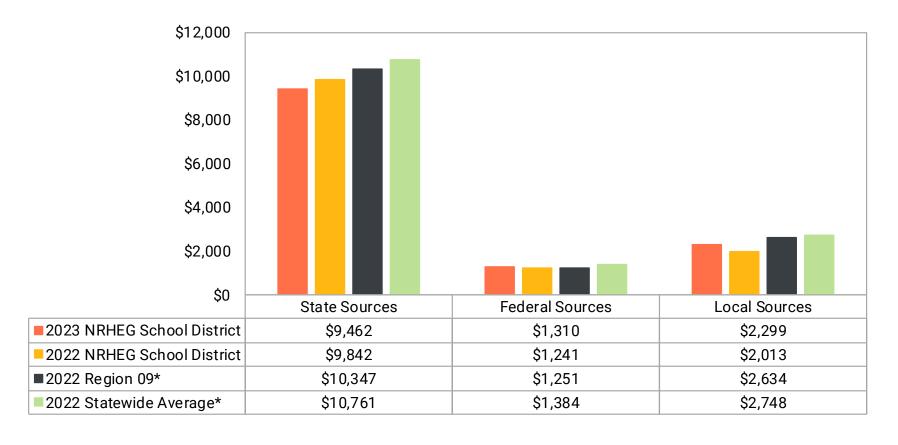


General Fund Budget to Actual

	Final Budget	Actual Amounts	Variance with Final Budget	
Revenues Expenditures	\$ 10,428,90 10,585,08		\$ (37,733) (182,446)	
Excess (Deficiency) of Revenues Under Expenditures	(156,18	0) (376,359)	(220,179)	
Other Financing Sources (Uses)				
Debt issued		- 80,000	80,000	
Insurance recovery	32,71	0 32,706	(4)	
Sale of assets	2,90	0 2,900	-	
Total Other Financing Sources (Uses)	35,61	0 115,606	79,996	
Net Change in Fund Balances	(120,57	0) (260,753)	(140,183)	
Fund Balances, July 1	3,864,38	6 3,864,386		
Fund Balances, June 30	\$ 3,743,81	6 \$ 3,603,633	\$ (140,183)	



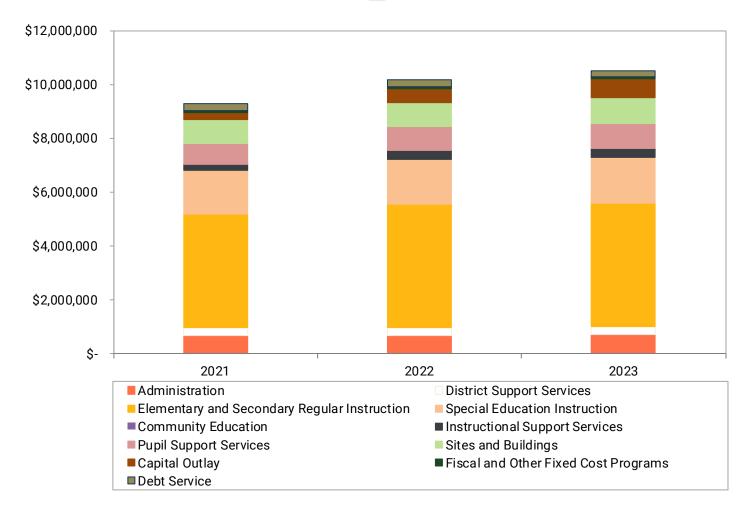
General Fund Revenues per ADM



^{*} Information obtained from School District Profile reports published by the MDE

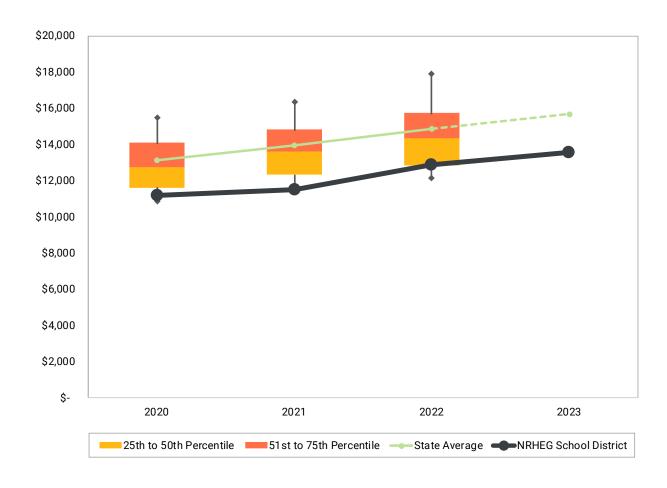


General Fund - Expenditures



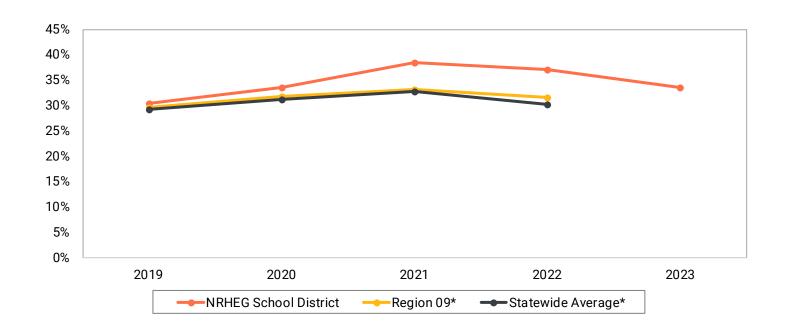


General Fund Expenditures per ADM



^{*} Percentile data and state average obtained from School District Profile reports published by the MDE





General Fund Fund Balances as a Percentage of Expenditures

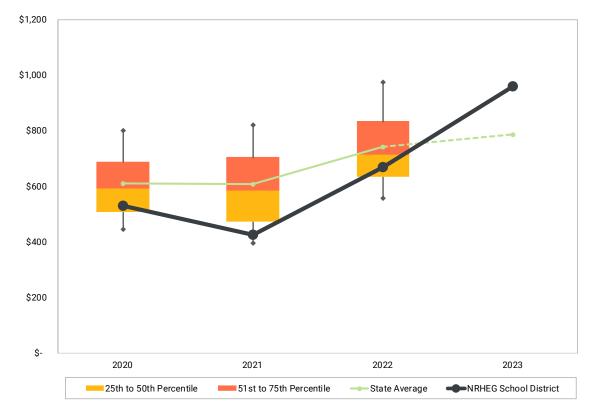


Food Service – Budget to Actual

	Final Budget		Actual Amounts		Variance with Final Budget	
Revenues Expenditures	\$	711,729 752,642	\$	709,059 763,605	\$	(2,670) (10,963)
Net Change in Fund Balances		(40,913)		(54,546)		(13,633)
Fund Balances, July 1		109,415		109,415		
Fund Balances, June 30	\$	68,502	\$	54,869	\$	(13,633)



Food Service Expenditures per ADM Comparison



^{*} Percentile data and state average obtained from School District Profile reports published by the MDE

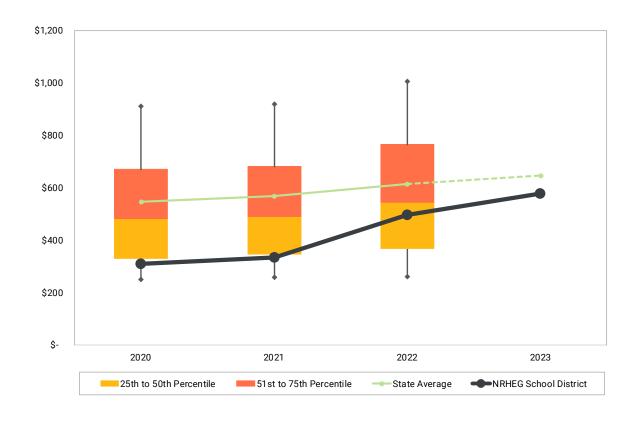


Community Service – Budget to Actual

	Final Budget		Actual Amounts		Variance with Final Budget	
Revenues Expenditures	\$	437,625 455,262	\$	448,366 458,987	\$	10,741 (3,725)
Net Change in Fund Balances		(17,637)		(10,621)		7,016
Fund Balances, July 1		106,542		106,542		
Fund balances, June 30	\$	88,905	\$	95,921	\$	7,016



Community Service Expenditures per ADM Comparison



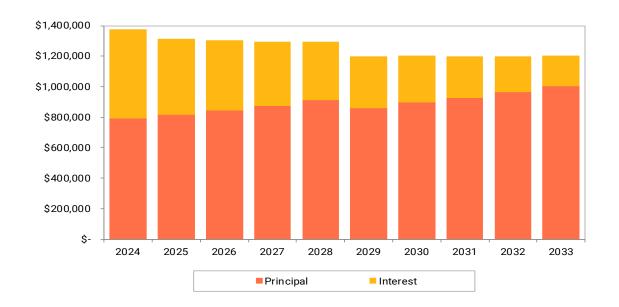
^{*} Percentile data and state average obtained from School District Profile reports published by the MDE



Debt Service Fund

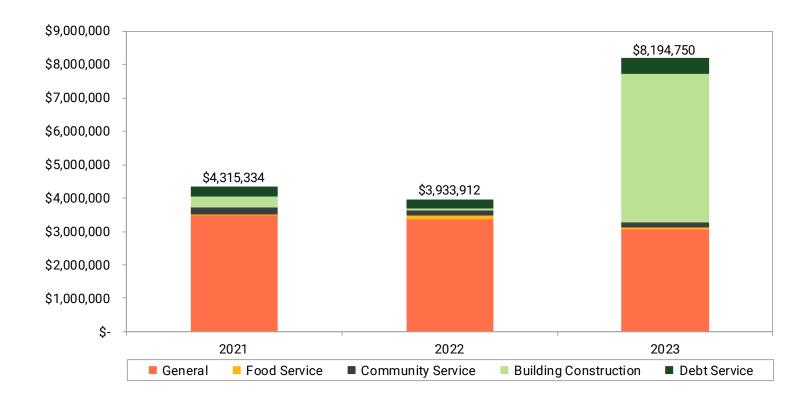
						<u> </u>		
	Issue	Interest	Original	Final	Due Within	Tatal		
-	Date	Rate	Issue	Maturity	One Year	Total		
2019A School Building Bond	08/14/19	2.98 - 5.00	8,575,000	02/01/40	\$ 355,000	\$ 8,430,000		
2021A Capital Facilities Refunding Bond	06/08/21	0.59	611,000	02/01/28	88,000	439,000		
2022A Facilities Maintenance and Tax Abatements Bond	11/01/22	4.00 - 5.00	4,985,000	02/01/38	270,000	4,985,000		
Energy Savings Upgrades Purchase Arrangement	11/27/23	4.25	1,648,683	11/27/23	61,106	61,106		
Bus 32 and 34 Purchase Arrangement	09/15/19	5.65	80,000	12/20/25	18,469	58,593		
Total G.O. Bonds Payable					\$ 792,575	\$ 13,973,699		
Total Remaining Interest Payments						\$ 4,290,977		

Principal Outstanding

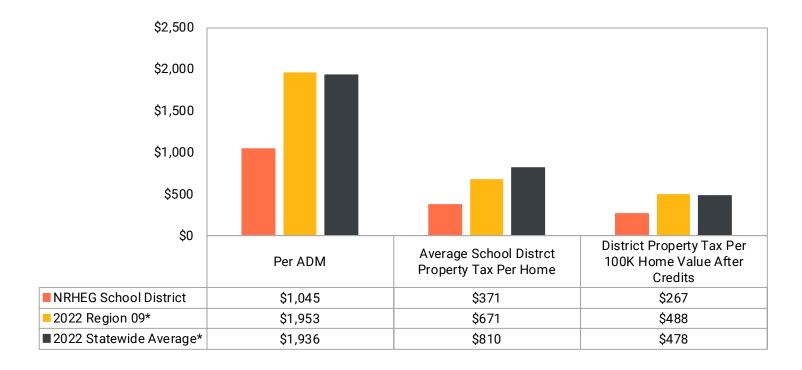




Cash and Investments Balances by Fund



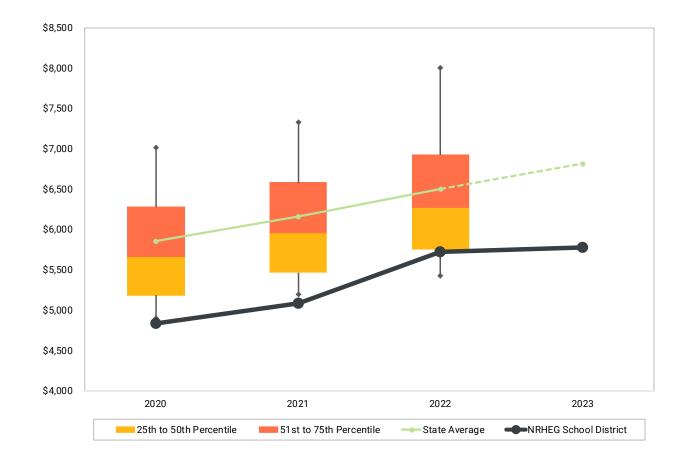




* Information obtained from School District Profile reports published by the MDE

Property Taxes

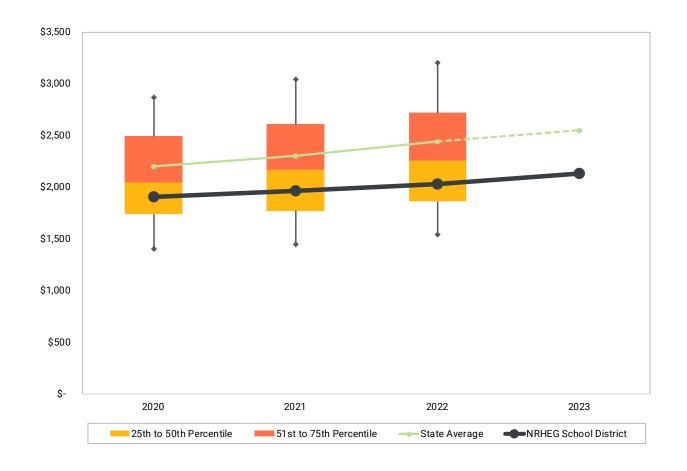




Elementary and Secondary Regular Instruction per ADM



^{*} Percentile data and state average obtained from School District Profile reports published by the MDE



^{*} Percentile data and state average obtained from School District Profile reports published by the MDE

Special Education Expenditures per ADM



Your Abdo Team



Tom Olinger, CPA
Partner

thomas.olinger@abdosolutions.com



Layne Kockelman, CPA Senior Manager

layne.kockelman@abdosolutions.com



Kelsey Larson, CPA Senior Associate

kelsey.larson@abdosolutions.com



Cierra Navagosky
Associate

cierra.navagosky@abdosolutions.com

